

McDonald's Corporation

JACK THOMPSON DANIEL BOUDAGIAN



McDonald's Corporation NYSE(MCD)

Current Price	Price Target
\$249.20	\$264 (+6%)



-7.79%



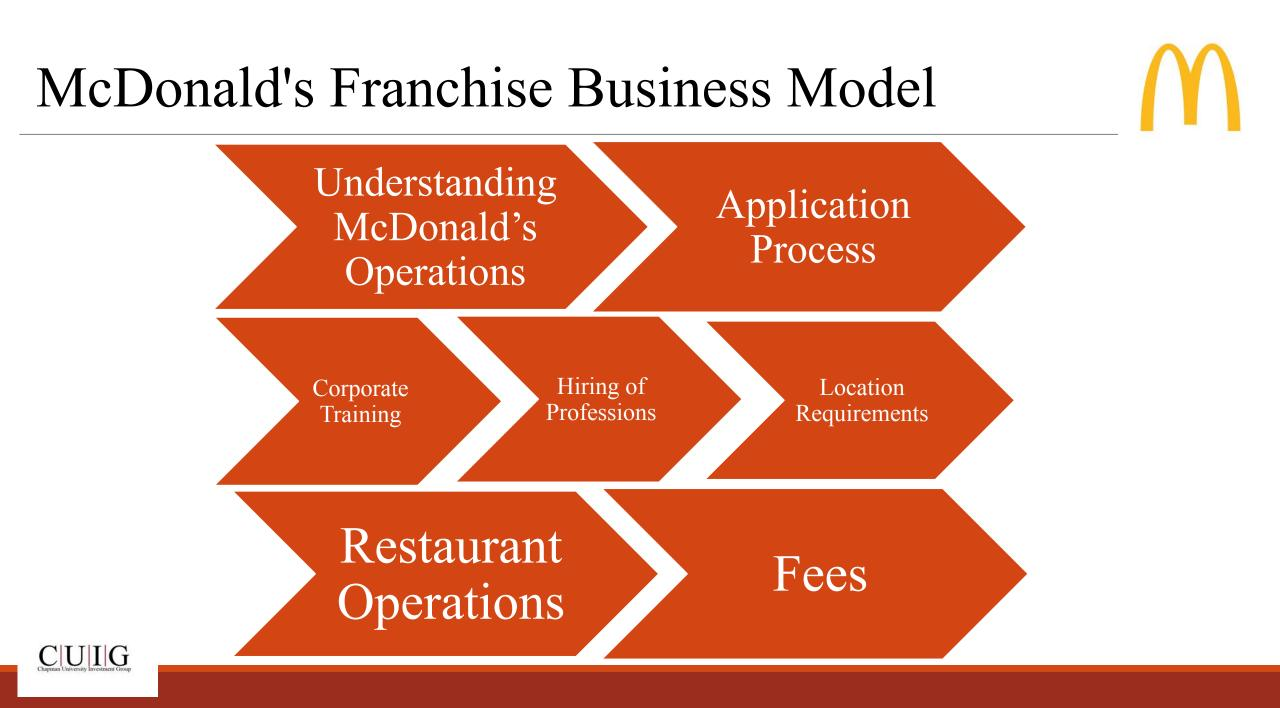
Company Overview





- McDonald's Corporation is an American corporation, headquartered in Chicago, IL.
- The Company franchises and operates restaurants across 119 countries. Close to 40,000 restaurants worldwide.
- McDonald's is one of the most recognized brand's worldwide.
- □ 93% of the restaurants are operated by franchisees.







Financials



Gross Profit Margin : 65.3% EBITDA Margin : 59.36% ROIC / WACC : 2.40 Quick Ratio : 1.64 P/E: 24.82

YUM! BRANDS INC

Gross Profit Margin : 73.8% EBITDA Margin : 35.0% **ROIC / WACC : 3.69** Quick Ratio : 0.76 P/E: 25.98

INDUSTRY COMPARABLES

Gross Profit Margin : 61.08% EBITDA Margin : 28.2% ROIC / WACC : 3.01 Quick Ratio : 0.81 P/E: 24.03

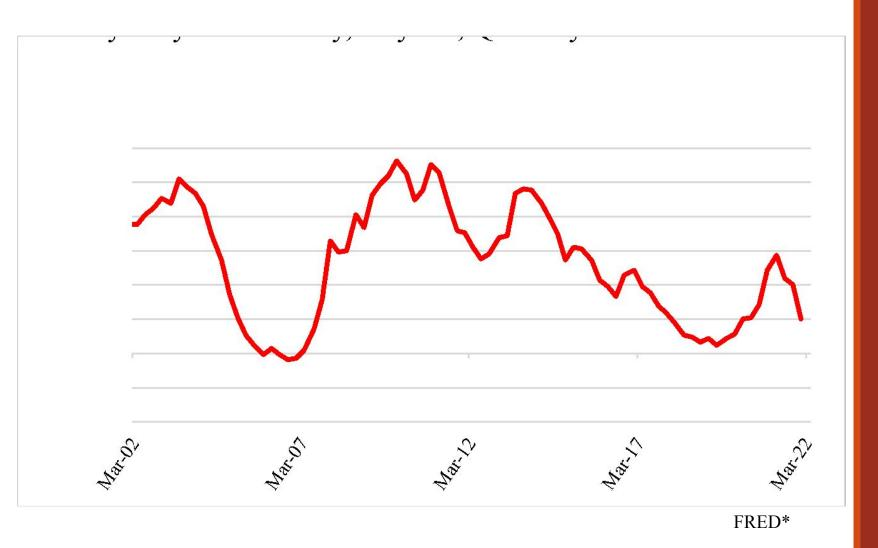


DCF Valuation



			1	PROJECTED				
	2021	2022E	2023E	2024E	2025E	2026E		
Sales	\$23,222.90	\$25,545.20	\$27,077.90	\$27,348.70	\$28,087.10	\$29,210.60	WACC	8%
% growth	21%	10%	6%	1%	3%	4%	Long-Term Growth Rate	3%
Gross Profit	\$15,175.60	\$16,604.40	\$17,600.60	\$17,776.60	\$18,256.60	\$18,986.90	12M Target Price	\$ 264.47
% margin	65%	65%	65%	65%	65%	65%		\$ 207.7 /
							Current Price	\$ 249.20
EBITDA	\$14,336	\$16,093	\$17,059	\$17,230	\$17,695	\$18,403	Upside	6%
% margin	62%	63%	63%	63%	63%	63%	Opside	0/0



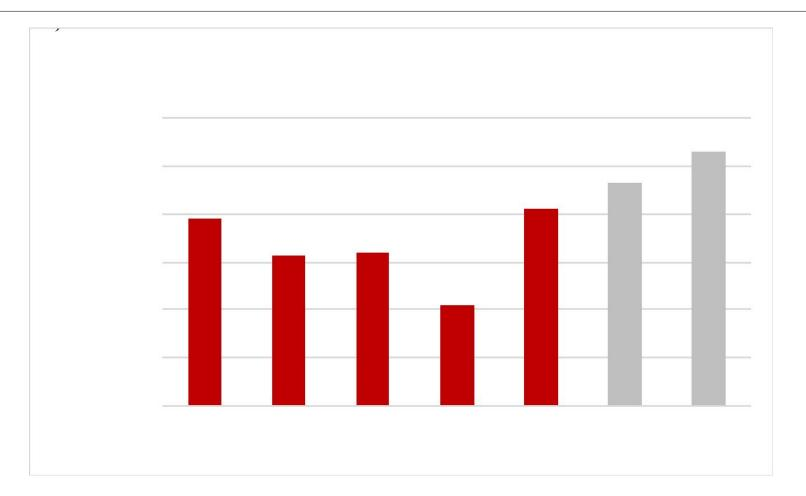




Yield gap on 2-year and 10-year Treasuries



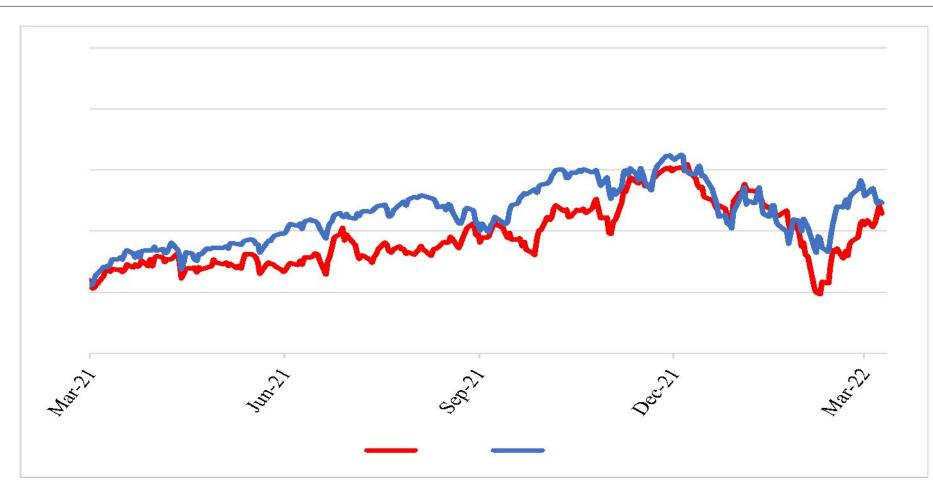
Revenue Growth





M

1 Year Price Performance







5 Year Price Performance





Investment Risks



CUIG

Bull

Bear



- Increasing franchised
 restaurants to make
 up 95% of their
 restaurants
- Improvement digital technology
- Interest rate swap agreements

- Shifts in demand towards healthy eating could hurt their sales.
- Supply chain interruptions may increase costs or reduce revenues.
- Recession concerns